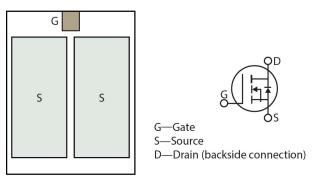


# 3300 V, 25 m $\Omega$ SiC N-Channel Power MOSFET Die

## Product Overview

The silicon carbide (SiC) power MOSFET product line from Microchip increases the performance over silicon MOSFET and silicon IGBT solutions while lowering the total cost of ownership for high-voltage applications. The MSC025SMA330D/S device is a 3300 V, 25 m $\Omega$  SiC MOSFET.



### Features

The following are key features of the MSC025SMA330D/S device:

- Low capacitances and low gate charge
- Fast switching speed due to low internal gate resistance (ESR)
- Stable operation at high junction temperature, T<sub>J(max)</sub> = 150 °C
- Fast and reliable body diode
- Superior avalanche ruggedness
- · RoHS compliant

#### **Benefits**

The following are benefits of the MSC025SMA330D/S device:

- High efficiency to enable lighter, more compact system
- · Simple to drive and easy to parallel
- · Improved thermal capabilities and lower switching losses
- · Eliminates the need for external freewheeling diode
- Lower system cost of ownership

#### Applications

The MSC025SMA330D/S device is designed for the following applications:

- · PV inverter, converter, and industrial motor drives
- · Smart grid transmission and distribution
- Induction heating and welding
- H/EV powertrain and EV charger
- · Power supply and distribution

## 1. Device Specifications

This section shows the specifications of the MSC025SMA330D/S device.

## 1.1 Absolute Maximum Ratings

The following table shows the absolute maximum ratings of the MSC025SMA330D/S device.

### Table 1-1. Absolute Maximum Ratings

Symbol	Parameter	Ratings	Unit
V <sub>DSS</sub>	Drain source voltage	3300	V
I <sub>D</sub>	Continuous drain current at $T_C = 25 \ ^{\circ}C^1$	104	A
	Continuous drain current at $T_c = 100 \ ^{\circ}C^1$	66	
I <sub>DM</sub>	Pulsed drain current <sup>2</sup>	240	
V <sub>GS</sub>	Gate-source voltage	23 to -10	V

### Notes:

- 1.  $I_D$  values for < 0.38 °C/W die to heatsink thermal resistance based on TO-247 package.
- 2. Repetitive rating: pulse width and case temperature limited by maximum junction temperature.

The following table shows the thermal and mechanical characteristics of the MSC025SMA330D/S device.

### Table 1-2. Thermal and Mechanical Characteristics

Symbol	Characteristic/Test Conditions	Min	Тур	Max	Unit
TJ	Operating junction temperature	-55		150	°C
T <sub>STG</sub>	Storage temperature	-55		150	°C
T <sub>proc</sub>	Assembly soldering temperature (10 minutes maximum)			325	°C

Recommended storage: The die should be stored (as shipped) in dry nitrogen with an ambient temperature of 25 °C. ESD practices should comply with JESD-625.

### 1.2 Electrical Performance

The following table shows the static characteristics of the MSC025SMA330D/S device. T<sub>J</sub> = 25  $^{\circ}$ C unless otherwise specified.

### Table 1-3. Static Characteristics

Symbol	Characteristic	Test Conditions	Min	Тур	Max	Unit
V <sub>(BR)DSS</sub>	Drain-source breakdown voltage	V <sub>GS</sub> = 0 V, I <sub>D</sub> = 100 μA	3300			V
R <sub>DS(on)</sub>	Drain-source on resistance <sup>1,2</sup>	V <sub>GS</sub> = 20 V, I <sub>D</sub> = 40 A		25	31	mΩ
V <sub>GS(th)</sub>	Gate-source threshold voltage	$V_{GS}$ = $V_{DS}$ , $I_D$ = 7 mA	1.9	2.7		V
I <sub>DSS</sub>	Zero gate voltage drain current	$V_{\rm DS}$ = 3300 V, $V_{\rm GS}$ = 0 V			100	μA
		V <sub>DS</sub> = 3300 V, V <sub>GS</sub> = 0 V, T <sub>J</sub> = 125 °C			500	
I <sub>GSS</sub>	Gate-source leakage current	V <sub>GS</sub> = 20 V/–10 V			±100	nA

### Notes:

- 1. Pulse test: pulse width < 380  $\mu$ s, duty cycle < 2%.
- 2. Based on TO-247 packaged die measurements.

The following table shows the dynamic characteristics of the MSC025SMA330D/S device.  $T_J = 25$  °C unless otherwise specified. The dynamic characteristics are based on TO-247 packaged die measurements.

Symbol	Characteristic	Test Conditions	Min	Тур	Max	Unit
C <sub>iss</sub>	Input capacitance	V <sub>GS</sub> = 0 V, V <sub>DD</sub> = 2640 V, V <sub>AC</sub> = 25 mV, f = 200 kHz		8720		pF
C <sub>rss</sub>	Reverse transfer capacitance			11		
C <sub>oss</sub>	Output capacitance			194		
Qg	Total gate charge	$V_{GS}$ = -5 V/20 V, $V_{DD}$ = 2640 V, I <sub>D</sub> = 70 A		410		nC
Q <sub>gs</sub>	Gate-source charge			138		
Q <sub>gd</sub>	Gate-drain charge			133		
ESR	Gate equivalent series resistance	f = 1 MHz, 25 mV, drain short		0.4		Ω
SCWT	Short circuit withstand time	$V_{\rm DS}$ = 2640 V, $V_{\rm GS}$ = 20 V		1.3		μs
		$V_{\rm DS}$ = 1650 V, $V_{\rm GS}$ = 20 V		6		

Table 1-4. Dynamic Characteristics

The following table shows the body diode characteristics of the MSC025SMA330D/S device.  $T_J = 25$  °C unless otherwise specified. The body diode characteristics are based on TO-247 packaged die measurements.

Table 1-5. Body Diode Characteristics

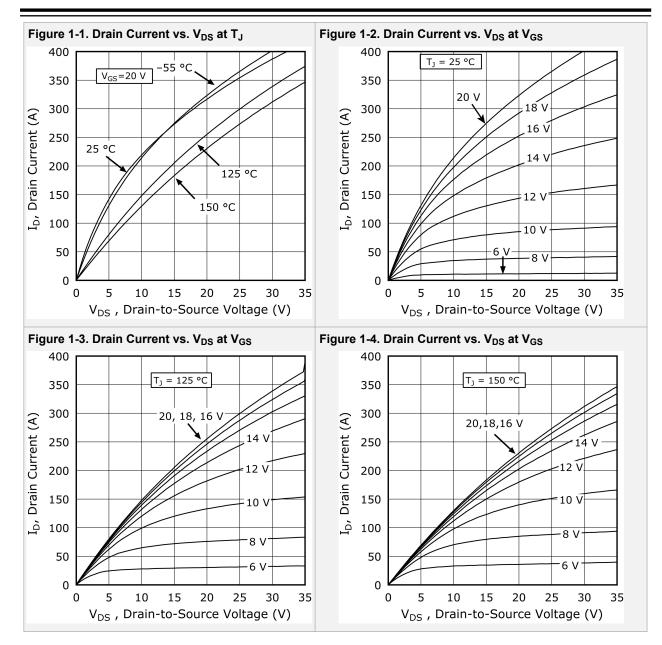
Symbol	Characteristic	Test Conditions	Min	Тур	Max	Unit
V <sub>SD</sub>	Diode forward voltage	$I_{SD}$ = 40 A, $V_{GS}$ = 0 V		3.55		V
		$I_{SD}$ = 40 A, $V_{GS}$ = –5 V		3.65		
t <sub>rr</sub>	Reverse recovery time	$I_{SD} = 100 \text{ A}, V_{GS} = -5 \text{ V},$		35		ns
Q <sub>rr</sub>	Reverse recovery charge	$V_{DD}$ = 2310 V, dl/dt = -15500 A/µs, Drive Rg = 4.0 Ω		4400		nC
I <sub>RRM</sub>	Reverse recovery current			210		А

Note: Based on scaled measurements, dl/dt and I<sub>RRM</sub> will be lower in typical applications.

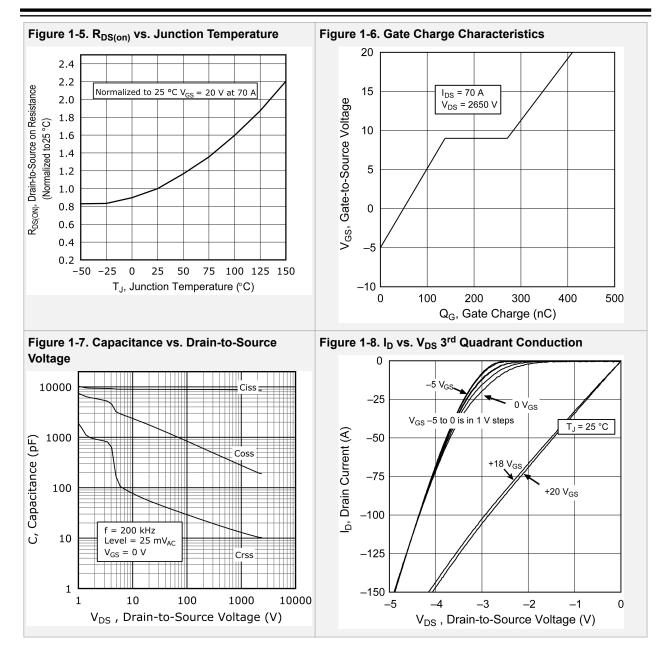
## 1.3 Typical Performance Curves

This section shows the typical performance curves of the MSC025SMA330D/S device. The performance curves are based on TO-247 packaged die measurements.

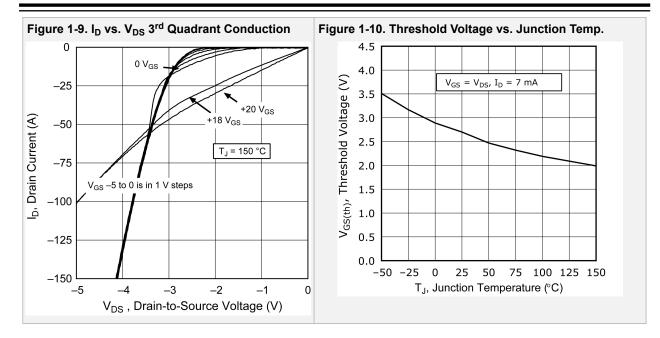
**Device Specifications** 



### **Device Specifications**



## **Device Specifications**



## 2. Die Specification

This section shows the die specification of the MSC025SMA330D/S device.

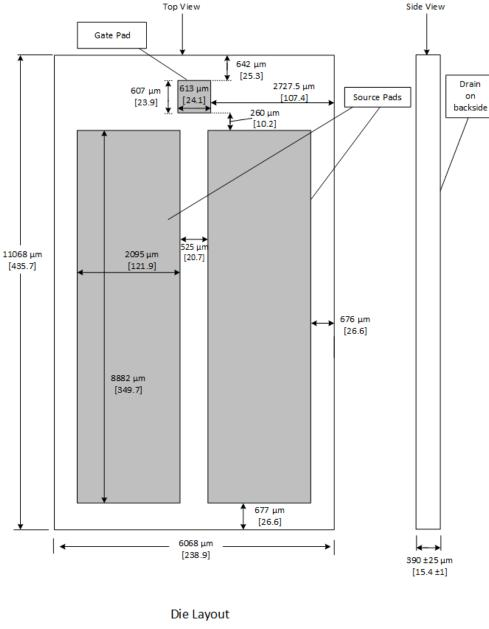
## 2.1 Die Layout

The Microchip SiC MOSFET die are designed such that all source pads should evenly distribute the package current. The dimensions in this drawing are the nominal dimensions including the scribe street. The final die dimensions are determined by the scribe frame at each fabrication location and the dicing process at each assembly location.

The dimensions in the figure below are in  $\mu$ m and [mils].

# MSC025SMA330D/S Die Specification

### Figure 2-1. Die Outline Drawing



Description	Thickness	Component
Top metal	5.0 µm	Al/Cu
Backside metal	1.0 µm	Ag

# 3. Revision History

Table 3-1. Revision History

Revision	Date	Description
В	06/2022	Corrected dimensions in Die Layout Drawing.
A	11/2021	Document created.

## The Microchip Website

Microchip provides online support via our website at www.microchip.com/. This website is used to make files and information easily available to customers. Some of the content available includes:

- **Product Support** Data sheets and errata, application notes and sample programs, design resources, user's guides and hardware support documents, latest software releases and archived software
- **General Technical Support** Frequently Asked Questions (FAQs), technical support requests, online discussion groups, Microchip design partner program member listing
- **Business of Microchip** Product selector and ordering guides, latest Microchip press releases, listing of seminars and events, listings of Microchip sales offices, distributors and factory representatives

## **Product Change Notification Service**

Microchip's product change notification service helps keep customers current on Microchip products. Subscribers will receive email notification whenever there are changes, updates, revisions or errata related to a specified product family or development tool of interest.

To register, go to www.microchip.com/pcn and follow the registration instructions.

# **Customer Support**

Users of Microchip products can receive assistance through several channels:

- Distributor or Representative
- Local Sales Office
- Embedded Solutions Engineer (ESE)
- Technical Support

Customers should contact their distributor, representative or ESE for support. Local sales offices are also available to help customers. A listing of sales offices and locations is included in this document.

Technical support is available through the website at: www.microchip.com/support

## **Microchip Devices Code Protection Feature**

Note the following details of the code protection feature on Microchip products:

- · Microchip products meet the specifications contained in their particular Microchip Data Sheet.
- Microchip believes that its family of products is secure when used in the intended manner, within operating specifications, and under normal conditions.
- Microchip values and aggressively protects its intellectual property rights. Attempts to breach the code protection features of Microchip product is strictly prohibited and may violate the Digital Millennium Copyright Act.
- Neither Microchip nor any other semiconductor manufacturer can guarantee the security of its code. Code protection does not mean that we are guaranteeing the product is "unbreakable". Code protection is constantly evolving. Microchip is committed to continuously improving the code protection features of our products.

## Legal Notice

This publication and the information herein may be used only with Microchip products, including to design, test, and integrate Microchip products with your application. Use of this information in any other manner violates these terms. Information regarding device applications is provided only for your convenience and may be superseded by updates. It is your responsibility to ensure that your application meets with your specifications. Contact your local Microchip sales office for additional support or, obtain additional support at www.microchip.com/en-us/support/design-help/client-support-services.

THIS INFORMATION IS PROVIDED BY MICROCHIP "AS IS". MICROCHIP MAKES NO REPRESENTATIONS OR WARRANTIES OF ANY KIND WHETHER EXPRESS OR IMPLIED, WRITTEN OR ORAL, STATUTORY OR OTHERWISE, RELATED TO THE INFORMATION INCLUDING BUT NOT LIMITED TO ANY IMPLIED WARRANTIES OF NON-INFRINGEMENT, MERCHANTABILITY, AND FITNESS FOR A PARTICULAR PURPOSE, OR WARRANTIES RELATED TO ITS CONDITION, QUALITY, OR PERFORMANCE.

IN NO EVENT WILL MICROCHIP BE LIABLE FOR ANY INDIRECT, SPECIAL, PUNITIVE, INCIDENTAL, OR CONSEQUENTIAL LOSS, DAMAGE, COST, OR EXPENSE OF ANY KIND WHATSOEVER RELATED TO THE INFORMATION OR ITS USE, HOWEVER CAUSED, EVEN IF MICROCHIP HAS BEEN ADVISED OF THE POSSIBILITY OR THE DAMAGES ARE FORESEEABLE. TO THE FULLEST EXTENT ALLOWED BY LAW, MICROCHIP'S TOTAL LIABILITY ON ALL CLAIMS IN ANY WAY RELATED TO THE INFORMATION OR ITS USE WILL NOT EXCEED THE AMOUNT OF FEES, IF ANY, THAT YOU HAVE PAID DIRECTLY TO MICROCHIP FOR THE INFORMATION.

Use of Microchip devices in life support and/or safety applications is entirely at the buyer's risk, and the buyer agrees to defend, indemnify and hold harmless Microchip from any and all damages, claims, suits, or expenses resulting from such use. No licenses are conveyed, implicitly or otherwise, under any Microchip intellectual property rights unless otherwise stated.

## Trademarks

The Microchip name and logo, the Microchip logo, Adaptec, AVR, AVR logo, AVR Freaks, BesTime, BitCloud, CryptoMemory, CryptoRF, dsPIC, flexPWR, HELDO, IGLOO, JukeBlox, KeeLoq, Kleer, LANCheck, LinkMD, maXStylus, maXTouch, MediaLB, megaAVR, Microsemi, Microsemi logo, MOST, MOST logo, MPLAB, OptoLyzer, PIC, picoPower, PICSTART, PIC32 logo, PolarFire, Prochip Designer, QTouch, SAM-BA, SenGenuity, SpyNIC, SST, SST Logo, SuperFlash, Symmetricom, SyncServer, Tachyon, TimeSource, tinyAVR, UNI/O, Vectron, and XMEGA are registered trademarks of Microchip Technology Incorporated in the U.S.A. and other countries.

AgileSwitch, APT, ClockWorks, The Embedded Control Solutions Company, EtherSynch, Flashtec, Hyper Speed Control, HyperLight Load, Libero, motorBench, mTouch, Powermite 3, Precision Edge, ProASIC, ProASIC Plus, ProASIC Plus logo, Quiet- Wire, SmartFusion, SyncWorld, Temux, TimeCesium, TimeHub, TimePictra, TimeProvider, TrueTime, and ZL are registered trademarks of Microchip Technology Incorporated in the U.S.A.

Adjacent Key Suppression, AKS, Analog-for-the-Digital Age, Any Capacitor, AnyIn, AnyOut, Augmented Switching, BlueSky, BodyCom, Clockstudio, CodeGuard, CryptoAuthentication, CryptoAutomotive, CryptoCompanion, CryptoController, dsPICDEM, dsPICDEM.net, Dynamic Average Matching, DAM, ECAN, Espresso T1S, EtherGREEN, GridTime, IdealBridge, In-Circuit Serial Programming, ICSP, INICnet, Intelligent Paralleling, IntelliMOS, Inter-Chip Connectivity, JitterBlocker, Knob-on-Display, KoD, maxCrypto, maxView, memBrain, Mindi, MiWi, MPASM, MPF, MPLAB Certified logo, MPLIB, MPLINK, MultiTRAK, NetDetach, Omniscient Code Generation, PICDEM, PICDEM.net, PICkit, PICtail, PowerSmart, PureSilicon, QMatrix, REAL ICE, Ripple Blocker, RTAX, RTG4, SAM-ICE, Serial Quad I/O, simpleMAP, SimpliPHY, SmartBuffer, SmartHLS, SMART-I.S., storClad, SQI, SuperSwitcher, SuperSwitcher II, Switchtec, SynchroPHY, Total Endurance, Trusted Time, TSHARC, USBCheck, VariSense, VectorBlox, VeriPHY, ViewSpan, WiperLock, XpressConnect, and ZENA are trademarks of Microchip Technology Incorporated in the U.S.A. and other countries.

SQTP is a service mark of Microchip Technology Incorporated in the U.S.A.

The Adaptec logo, Frequency on Demand, Silicon Storage Technology, and Symmcom are registered trademarks of Microchip Technology Inc. in other countries.

GestIC is a registered trademark of Microchip Technology Germany II GmbH & Co. KG, a subsidiary of Microchip Technology Inc., in other countries.

All other trademarks mentioned herein are property of their respective companies.

© 2022, Microchip Technology Incorporated and its subsidiaries. All Rights Reserved.

ISBN: 978-1-5224-9123-1

## Quality Management System

For information regarding Microchip's Quality Management Systems, please visit www.microchip.com/quality.



# **Worldwide Sales and Service**

AMERICAS	ASIA/PACIFIC	ASIA/PACIFIC	EUROPE
Corporate Office 355 West Chandler Blvd.	Australia - Sydney Tel: 61-2-9868-6733	India - Bangalore Tel: 91-80-3090-4444	Austria - Wels Tel: 43-7242-2244-39
	China - Beijing	India - New Delhi	Fax: 43-7242-2244-39
handler, AZ 85224-6199	Tel: 86-10-8569-7000	Tel: 91-11-4160-8631	Denmark - Copenhagen
el: 480-792-7200			
ax: 480-792-7277	China - Chengdu	India - Pune	Tel: 45-4485-5910
echnical Support:	Tel: 86-28-8665-5511	Tel: 91-20-4121-0141	Fax: 45-4485-2829
ww.microchip.com/support	China - Chongqing	Japan - Osaka Tel: 81-6-6152-7160	Finland - Espoo
Veb Address:	Tel: 86-23-8980-9588		Tel: 358-9-4520-820
ww.microchip.com	China - Dongguan	Japan - Tokyo	France - Paris
tlanta	Tel: 86-769-8702-9880	Tel: 81-3-6880- 3770	Tel: 33-1-69-53-63-20
uluth, GA	China - Guangzhou	Korea - Daegu	Fax: 33-1-69-30-90-79
el: 678-957-9614	Tel: 86-20-8755-8029	Tel: 82-53-744-4301	Germany - Garching
ax: 678-957-1455	China - Hangzhou	Korea - Seoul	Tel: 49-8931-9700
ustin, TX	Tel: 86-571-8792-8115	Tel: 82-2-554-7200	Germany - Haan
el: 512-257-3370	China - Hong Kong SAR	Malaysia - Kuala Lumpur	Tel: 49-2129-3766400
oston	Tel: 852-2943-5100	Tel: 60-3-7651-7906	Germany - Heilbronn
/estborough, MA	China - Nanjing	Malaysia - Penang	Tel: 49-7131-72400
el: 774-760-0087	Tel: 86-25-8473-2460	Tel: 60-4-227-8870	Germany - Karlsruhe
ax: 774-760-0088	China - Qingdao	Philippines - Manila	Tel: 49-721-625370
hicago	Tel: 86-532-8502-7355	Tel: 63-2-634-9065	Germany - Munich
asca, IL	China - Shanghai	Singapore	Tel: 49-89-627-144-0
el: 630-285-0071	Tel: 86-21-3326-8000	Tel: 65-6334-8870	Fax: 49-89-627-144-44
ax: 630-285-0075	China - Shenyang	Taiwan - Hsin Chu	Germany - Rosenheim
allas	Tel: 86-24-2334-2829	Tel: 886-3-577-8366	Tel: 49-8031-354-560
ddison, TX	China - Shenzhen	Taiwan - Kaohsiung	Israel - Ra'anana
el: 972-818-7423	Tel: 86-755-8864-2200	Tel: 886-7-213-7830	Tel: 972-9-744-7705
ax: 972-818-2924	China - Suzhou	Taiwan - Taipei	Italy - Milan
etroit	Tel: 86-186-6233-1526	Tel: 886-2-2508-8600	Tel: 39-0331-742611
ovi, MI	China - Wuhan	Thailand - Bangkok	Fax: 39-0331-466781
el: 248-848-4000	Tel: 86-27-5980-5300	Tel: 66-2-694-1351	Italy - Padova
ouston, TX	China - Xian	Vietnam - Ho Chi Minh	Tel: 39-049-7625286
el: 281-894-5983	Tel: 86-29-8833-7252	Tel: 84-28-5448-2100	Netherlands - Drunen
Idianapolis	China - Xiamen		Tel: 31-416-690399
oblesville, IN	Tel: 86-592-2388138		Fax: 31-416-690340
el: 317-773-8323	China - Zhuhai		Norway - Trondheim
ax: 317-773-5453	Tel: 86-756-3210040		Tel: 47-72884388
el: 317-536-2380			Poland - Warsaw
os Angeles			Tel: 48-22-3325737
lission Viejo, CA			Romania - Bucharest
el: 949-462-9523			Tel: 40-21-407-87-50
ax: 949-462-9608			Spain - Madrid
el: 951-273-7800			Tel: 34-91-708-08-90
aleigh, NC			Fax: 34-91-708-08-91
el: 919-844-7510			Sweden - Gothenberg
ew York, NY			Tel: 46-31-704-60-40
el: 631-435-6000			Sweden - Stockholm
an Jose, CA			Tel: 46-8-5090-4654
el: 408-735-9110			UK - Wokingham
el: 408-436-4270			Tel: 44-118-921-5800
anada - Toronto			Fax: 44-118-921-5820
			1 an. 44-110-921-9020
el: 905-695-1980 'ax: 905-695-2078			